

Advanced - Cold milling machine for economical applications.

Cold Milling Machine w 195







At a glance: the highlights of the new W 195

Highlights in operation (pages 4/5)

1 EASE OF OPERATION

- > Clearly structured controls including control screen of robust design
- > Ergonomically designed multifunctional joystick
- > Canopy for increased operator comfort
- > Ideal arrangement of working lights for perfect visibility during night operations

21 MAXIMUM PRECISION GUARANTEED BY LEVEL PRO *PLUS*

- > Maximum precision for a high degree of evenness
- > Simple, intuitive handling
- > Fully integrated into the machine management system
- > Large choice of sensors
- > New hydraulic cylinders at the side plates with integrated displacement sensors

3 EASE OF MAINTENANCE

- > Readily accessible points of servicing
- > Extended service intervals for increased cost-efficiency
- > Simple, user-friendly machine diagnostics visualized on display screen
- > Convenient access including "Welcome" and "Go home" lights feature



Highlights in driving and steering (pages 6/7)

REDUCED DIESEL CONSUMPTION FOR INCREASED EFFICIENCY

- > State-of-the-art engine technology for low diesel consumption
- > Automatic engine speed management
- > Clear visualization of diesel consumption on display screen
- > Fan speed governed by engine load

5 EXCELLENT MANOEUVRABILITY AND MOBILITY ON SITE

- > ISC electronic traction control
- > Track speed governed by steering angle
- > Quick-steering feature for high manoeuvrability in operation
- > Steering angle sensors integrated in hydraulic cylinders



8 WIDE, FAST LOADING CONVEYOR FOR MAXIMUM LOADING CAPACITY

- > Conveyor capacity matches increased milling performance
- > Continuously adjustable belt speed including automatic switching feature
- > Extremely wide conveyor slewing angles of 60° to the left and right
- > Hydraulically folding discharge conveyor

Highlights in operation



JOB DATA

Pertinent job details are provided automatically to allow the visualization of daily performance rates.

"WELCOME" AND "GO HOME" LIGHTS FEATURE

The access ladder and operator's platform are fully illuminated when approaching or walking away from the machine.

LARGE CHOICE OF SENSORS

State-of-the-art CAN-bus levelling technology including sensors suitable for versatile use.

CANOPY

The canopy features telescoping side panels on the left and right to allow maximum weather protection in all working situations.

READILY ACCESSIBLE POINTS OF MAINTENANCE

All points of maintenance and inspection have been grouped together in a few locations and offer ready access to enable quick and easy completion of the maintenance procedures.

DETAILED MACHINE DIAGNOSTICS

Numerous options to perform machine diagnostics via the display screen enable thorough testing of the different machine functions.

EXTENDED SERVICING INTERVALS

Extended servicing intervals minimize costs. The next servicing date is displayed on the control screen.

PERFECT VISIBILITY

Numerous intelligently arranged working lights - optionally in LED design - provide perfect visibility during night operations.

FULLY INTEGRATED LEVELLING SYSTEM

Full integration of the LEVEL PRO PLUS levelling system into the machine management system provides for a high degree of automation.

INTUITIVE LEVELLING

The new **LEVEL PRO PLUS**levelling system offers intuitive,
easy operation.

HYDRAULIC CYLINDERS INTEGRATED IN SIDE PLATES

The reference line is scanned by high-precision displacement sensors integrated in the hydraulic side plate cylinders and then displayed on the high-resolution **LEVEL PRO PLUS** control screen.

HIGH-PRECISION
LEVELLING SYSTEM
The new LEVEL PRO PLUS

levelling system achieves unprecedented evenness values.



Control display and LEVEL PRO PLUS levelling system.

Highlights in driving and steering

ISC TRACTION CONTROL

The intelligent electronic traction control system prevents the slip of individual track units in case of insufficient grip, thus ensuring maximum traction at all times.



STEERING ANGLE SENSORS

A damage-proof, wear-resistant,
maintenance-free system of displacement sensors integrated in the
hydraulic cylinders detects the steering
angle of the individual track units.

EASY PAD SYSTEM

The WIRTGEN Easy Pad System (EPS) enables track pads to be replaced quickly and cost-efficiently.



READOUT OF DIESEL CONSUMPTION

The machine's current diesel consumption can be viewed quickly and reliably on the display screen.

FAN SPEED GOVERNED BY ENGINE LOAD

Continuous adjustment of the fan speed to the engine load results in a further significant reduction of diesel consumption.

FUEL-EFFICIENT ENGINE

Automatic idling in case of low engine performance requirements.

EFFICIENT ENGINE SPEED MANAGEMENT

The engine speed is governed in accordance with the activated features, thus minimizing diesel consumption regardless of the job to be completed.

SWITCH FOR TRANSPORT MODE

The cold milling machine can be driven out of the milling cut quickly by manually activating a separate switch on the driving lever.

ADVANCE SPEED GOVERNED BY STEERING ANGLE

Electronic adjustment of the track speed during cornering ensures maximum traction and low track pad wear.

QUICK-STEERING FEATURE

An exceptionally quick steering system at the front and rear track units enables tremendous manoeuvrability on site.



Clearly structured control panel with language-neutral labelling.

Highlights in milling and loading

ADJUSTABLE CONVEYOR BELT SPEED

The belt speed can be adjusted in line with requirements: from slow, low-wear operation to maximum loading capacity at high conveying speed.



HEAVY-DUTY HT22 QUICK-CHANGE TOOLHOLDER SYSTEM

The HT22 quick-change toolholder system has been designed for tough operating conditions and is synonymous with durability, perfect tool rotation and easy tool replacement.

DURABLE CUTTING TOOLS

The machine is delivered fitted with exceptionally durable point-attack cutting tools.

HEAVY-DUTY SCRAPER WITH HIGHLY DURABLE CARBIDE BLADES

Full-carbide scraper blades to maximize pick-up of the milled material.

EJECTORS SUITABLE FOR MULTIPLE USE

Ejectors on the milling drum suitable for double-sided use and optimized for the intended application.

MILLING DRUM TURNING DEVICE

The hydraulically operated milling drum turning device enables quick, convenient cutting tool replacement.

HEAVY-DUTY MILLING DRUM HOUSING

The milling drum housing has been manufactured from highly wearresistant steel plates for an extended lifespan.

EXCEEDINGLY HIGH CONVEYOR CAPACITY

Paired with an increase in conveyor speed, the extra-wide loading conveyor offers tremendous conveying power to load even oversize trucks.




HYDRAULICALLY FOLDING DISCHARGE CONVEYOR

Conveniently folding discharge conveyor to optimize machine transport length.

RIGHT-HAND SIDE PLATE LIFT OF 450 MM

Featuring a lift of up to 450 mm, the right-hand side plate enables flush-to-kerb milling even along exceptionally high concrete kerbstones.

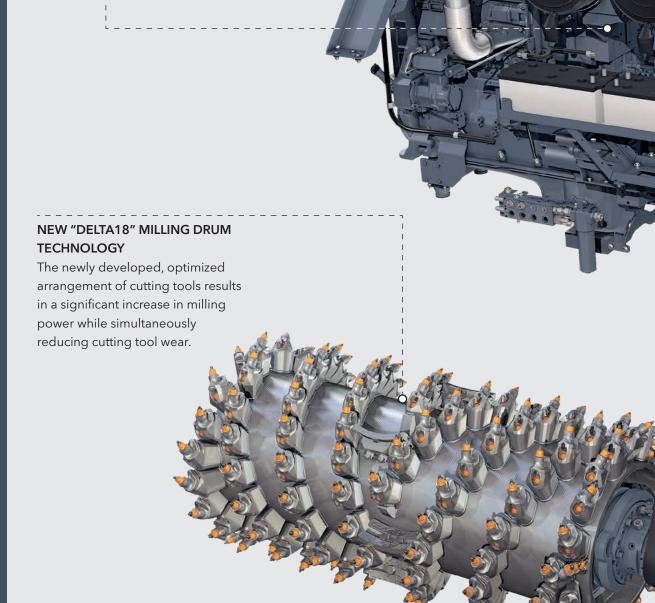


The highly effective WIRTGEN milling drums deliver excellent milling performance.

Highlights in performance and productivity

EXCEPTIONALLY EFFICIENT WEIGHT-TO-PERFORMANCE RATIO

Reduced machine weight for ease of transport combined with high engine performance.





EASY WATER REFILLING

The water tank is refilled quickly and easily during the milling operation via the water filling port arranged at the rear of the machine.

OPTIMIZED CUTTING TOOL ARRANGEMENT

The new, specially designed edge rings are equipped with fewer cutting tools while at the same time producing even more accurate milling edges.

LOAD-CONTROLLED WATER SPRAY SYSTEM

The amount of water required to cool the cutting tools and minimize tool wear is injected automatically in accordance with the engine load.

INITIATING THE MILLING PROCESS QUICKLY AND AUTOMATICALLY


Lowering the milling drum into and raising it out of the milling cut quickly and in accordance with the engine load ensures maximum productivity in each single cut.

STATE-OF-THE-ART MACHINE MANAGEMENT SYSTEM

The cold milling machine features an automated machine management system which has been optimized for high economic efficiency in a wide range of different applications.

THREE SELECTABLE MILLING DRUM SPEEDS

Three selectable milling drum speeds ensure optimum milling performance across a wide range of applications.



Three milling drum rotation speeds: 104 rpm, 116 rpm and 129 rpm.

Technical specification W 195

Milling drum	
Milling width	2,000 mm
Milling depth*1	0 to 330 mm
Drum diameter with tools	1,020 mm
Engine	
Manufacturer	CUMMINS
Туре	QSX15
Cooling	Water
Number of cylinders	6
Rated power at 2,100 rpm	373 kW/500 HP/507 PS
Maximum power at 1,800 rpm	410 kW/550 HP/557 PS
Displacement	15
Fuel consumption at rated power	102 l/h
Fuel consumption in field mix	41 l/h
Emission standards	EU Stage 3a/US Tier 3, CN Stage 3
Electrical system	
Electrical power supply	24 V
Tank capacities	
Fuel tank	1,160
Hydraulic oil tank	200
Water tank	3,280
Driving properties	
Max. travel and milling speed	0 to 85 m/min (5 km/h)
Crawler units	
Crawler units, front and rear (L x W x H)	1,630 x 260 x 590 mm
Loading of the milled material	
Belt width of primary conveyor	850 mm
Belt width of discharge conveyor	850 mm
Theoretical capacity of discharge conveyor	375 m³/h

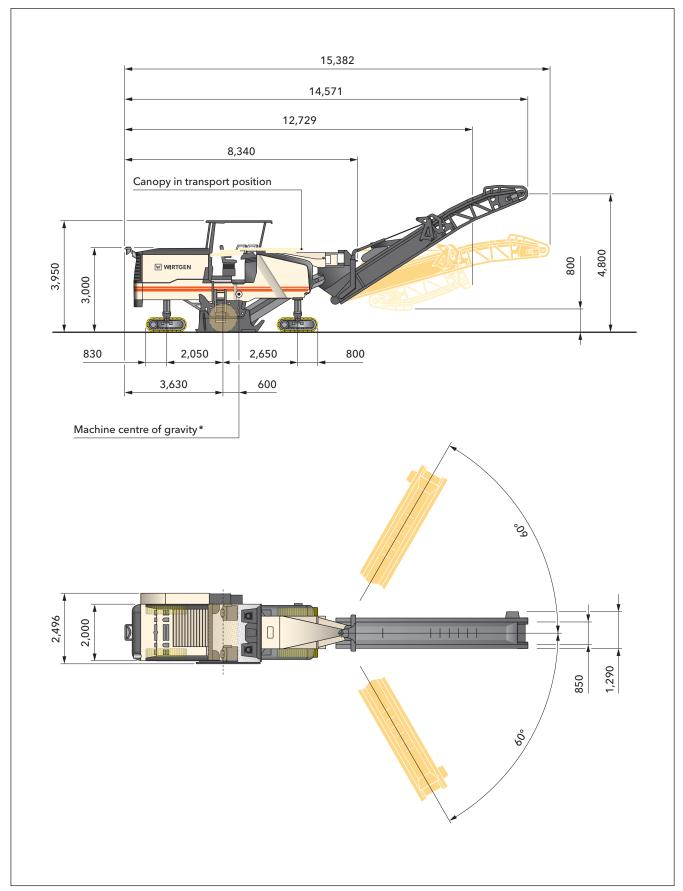
 $[\]star^1$ = The maximum milling depth may deviate from the value indicated due to tolerances and wear.

Weights W 195

Weight of base machine	
Empty weight of machine excluding tank contents	26,810 kg
Operating weight, CE*2	29,160 kg
Maximum operating weight (full tanks, full range of equipment)	32,120 kg
Weights of tank contents	
Water tank filling	3,280 kg
Diesel tank filling (0.83 kg/l)	960 kg
Additional add-on weights	
Driver and tools	
Driver	75 kg
5 cutting tool containers	125 kg
On-board tools	30 kg
Optional milling drums in lieu of standard	
Milling drum FB2000 HT22 LA8 with 274 picks	680 kg
Milling drum FB2000 HT5 LA6X2 with 672 picks	980 kg
Milling drum FB2000 HT22 LA25 with 124 picks	-320 kg
Optional additional equipment	
Additional storage compartment on the operator's platform with seat opportunity	90 kg

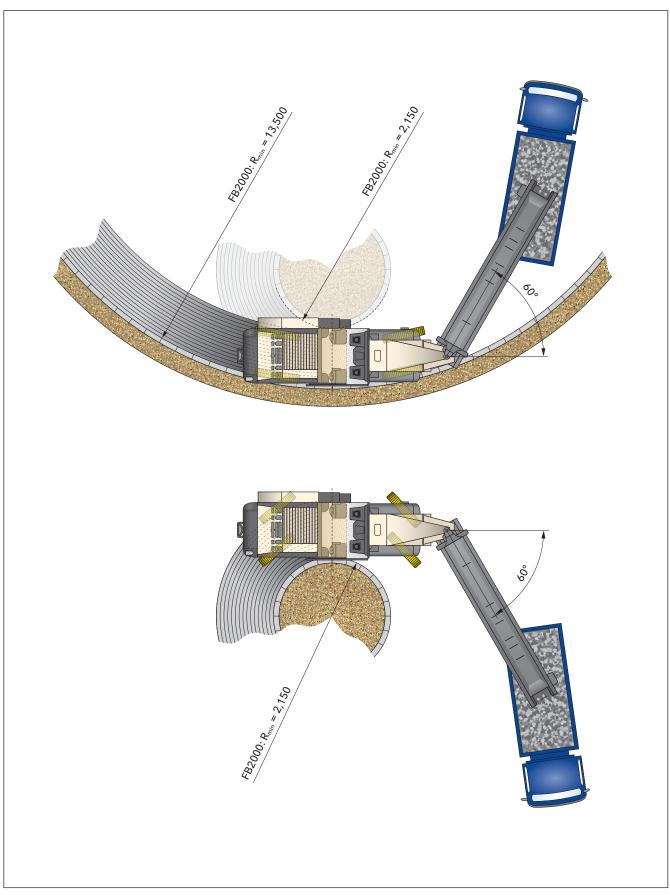
^{*2 =} Weight of machine, half-full water tank, half-full fuel tank, driver (75 kg), on-board tools, excluding optional equipment features.

Dimensions W 195



Dimensions in mm

 $^{{}^{\}star}\!$ Based on operating weight, CE with conveyor folded out



Standard equipment W 195

Base machine	
Basic machine with engine	
Machine chassis with double-sided wasp waist	
Hydraulically opening engine cover with noise insulation	
Air compressor system	
Battery operated hydraulic unit for engine cover/weather canopy	
Cooling system with temperature-controlled fan speed	
Milling drum unit	
Three milling drum rotation speeds with electric on/off function 104 rpm - 116 rpm - 129 rpm	
Hydraulic material depressor with conveyor lifting function	
Hydraulically adjustable and movable scraper blade with hydraulic locking system	
Hydraulically lifting side plate, right clearance 450 mm and left clearance 330 mm	
Water sprinkling strip in the milling drum unit	
Milling drum housing FB2000	
Milling drums	
Milling drum FB2000 HT22 LA18 with 148 picks	
Milled-out material loading	
Conveyor belt system with manually or automatically controllable transport speed	
Water sprinkling system in the primary conveyor	
Discharge conveyor slewing angle left 60 degrees - right 60 degrees	
Discharge conveyor, 7,900 mm long, 850 mm wide, with hydraulic folding device	
Machine control and levelling system	
Multi-function control display showing important machine operating conditions	
Extensive machine diagnosis in the control display	
Milling power control with automatic on/off function	
Two exterior panels for operating functions by ground personnel	
Milling depth regulation with LEVEL PRO PLUS levelling system, with one operating display as well as one electrical height sensor in the hydraulic cylinder right and left on side plate	-
Operator's stand	
Operator's stand with complete flexible mounting	
Convenient operating panel with practical switches	
Convenient footstep to the operator's stand, right and left	
Covers for operating panels with lock	
Two mirrors front, one mirror middle and one mirror in rear area of the machine	

- = Standard equipment
- * = Additional equipment in standard delivery
- = Optional equipment

Under-carriage and height adjustment	
Crawler unit tracks type B1	
ISC - intelligent track speed control with hydraulic four chain drive	
Freely selectable steering functions for the four-track steering	
Extremely wear-resistant, two-piece EPS polyurethane track pads	
Others	
Storage compartment between the rear crawler units for 4 pick bucket	
Lighting package with 10 halogen work lights on the sides of the machine, located near the milling drum unit, on the bonnet and ladder area.	-
"Welcome" and "Go home" lights feature including LED lighting in the area of the operator's access and platform	
USB charging socket 1,000 mA for smartphones, tablets and other electronic devices	
Large tool package in lockable tool box	
Total of 6 EMERGENCY STOP switches at sensible positions on the machine	
Water high-pressure system with automatic on/off function, 18 bar, 67 l/min	
Water tank filling from rear of machine	
Halogen lighting package 24 V with rotary beacons	
High-pressure water cleaner, 150 bar 15 l/min	*
Pneumatic hammer with pick ejector/inserter	*
Lockable storage space for 4 pick buckets	*

Optional equipment W 195

Milling drums	
Milling drum FB2000 HT22 LA8 with 274 picks	
Milling drum FB2000 HT5 LA6X2 with 672 picks	
Milling drum FB2000 HT22 LA25 with 124 picks	
Machine control and levelling system	
Slope control sensor	
Operating display LEVEL PRO PLUS additionally	
Operator's stand	
Additional storage compartment on the operator's stand with seating	
Others	
Powerful LED lighting package 24 V with rotary beacons	
Two folding seats for pick change	

- = Standard equipment
- * = Additional equipment in standard delivery

 = Optional equipment



WIRTGEN GmbH

Reinhard-Wirtgen-Str. $2 \cdot 53578$ Windhagen \cdot Germany Phone: +49 (0)2645/131-0 \cdot Fax: +49 (0)2645/131-392 Internet: www.wirtgen.com \cdot E-Mail: info@wirtgen.com

